

#### Polco National Research Center



Results for Dover, NH 2023 National **Community Survey**<sup>™</sup>





## Civic Communication & Analytics Platform

Smarter, better connected communities. A civic surveying, policy polling, and constituent communication tech platform.

Questions about our product?

Visit www.polco.us to learn more

#### National Research Center

## **Advanced Survey Science**& Performance Analytics

Data insights to help communities move forward. The premiere provider of professional civic surveys and performance benchmarking analyses.

**Exclusive partners of:** 





#### Role of Resident Surveys in Local Governance



Monitor trends in resident opinion



Inform budget, land use, strategic planning decisions



Measure government performance



Benchmarking to other communities

#### **Facets of Community Livability**







#### The National Community Survey™ in Dover

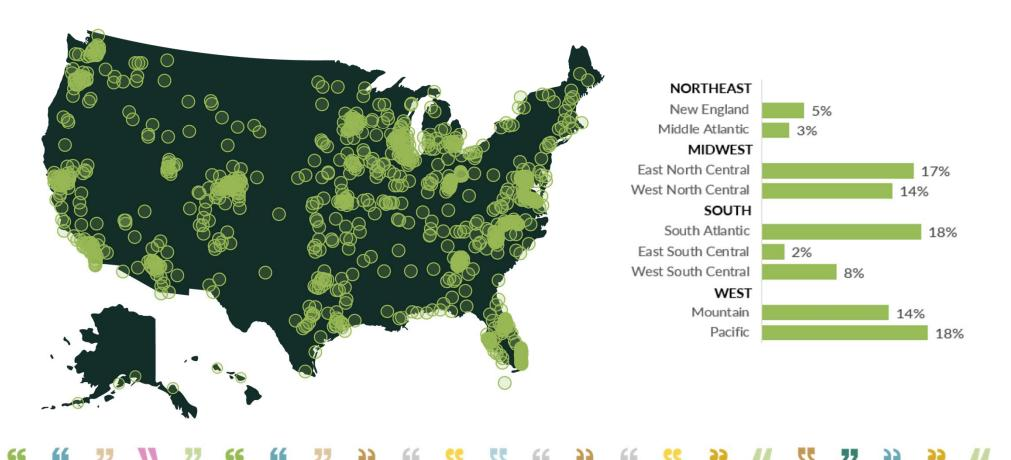


#### The NCS™ for Dover, NH:

- 9th time conducting The NCS
  - Previous surveys in: 2004, 2009, 2011, 2013, 2015, 2017, 2019, 2021
- Survey conducted from May 4, 2023 June 15, 2023
- Mailing approach employed:
  - Probability-based sample of 3,000 randomly selected households
  - 620 total responses received
  - 21% overall response rate
  - Non-probability, open-participation survey: 311 responses
- Results statistically weighted to reflect Dover overall
- 95% confidence interval with a +/- 4% margin of error

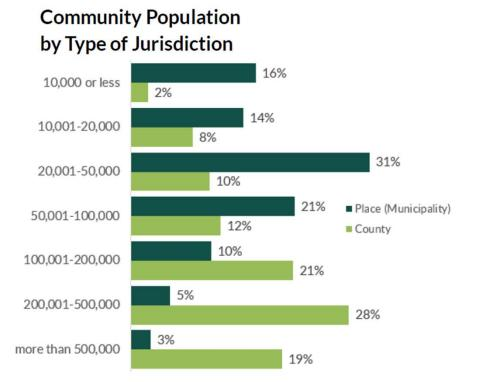
#### Polco's Benchmarking Database



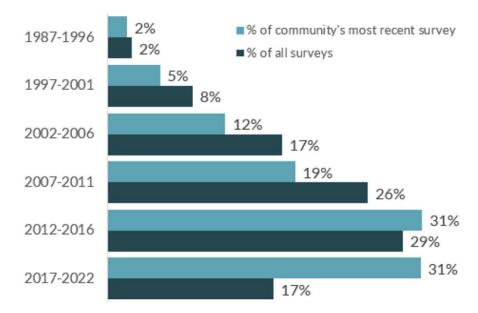


#### **Polco's Benchmarking Database**





#### Year Surveys Were Conducted





# Overview of Survey Results

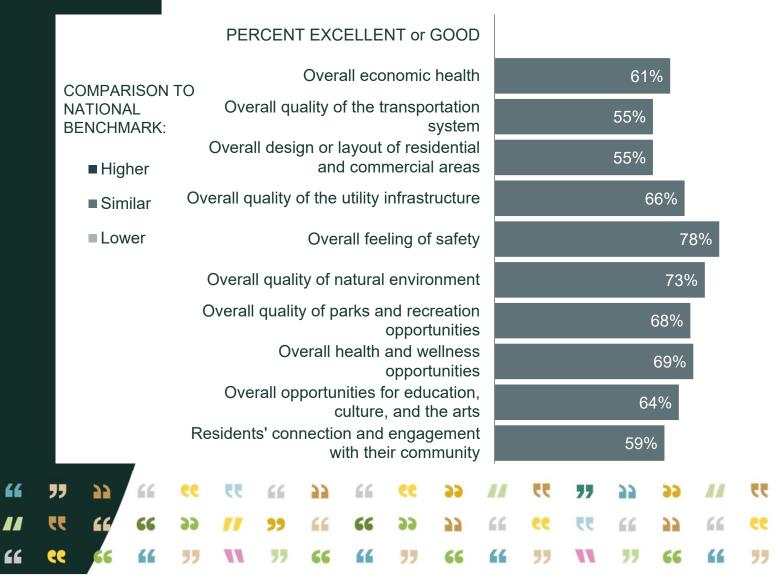






# Facets of Community Livability: Quality

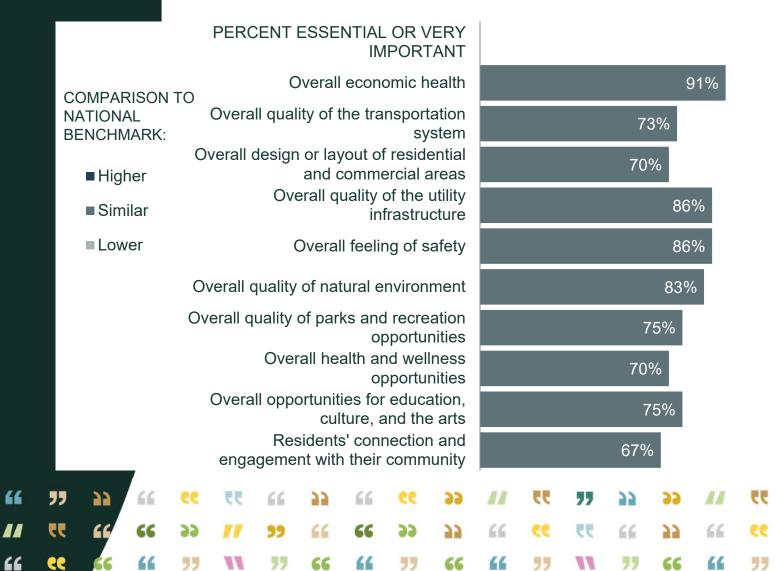
"





# Facets of Community Livability: Importance

"



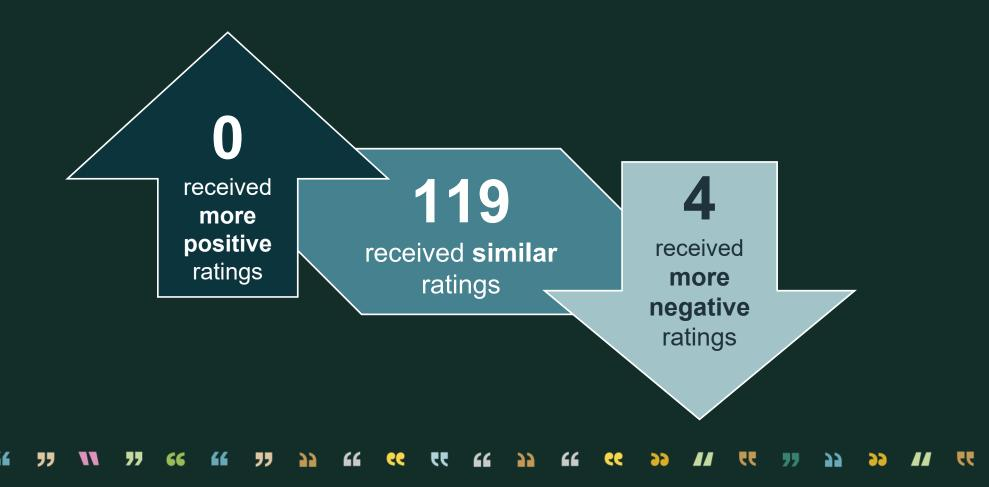
#### **Balancing Quality and Importance**





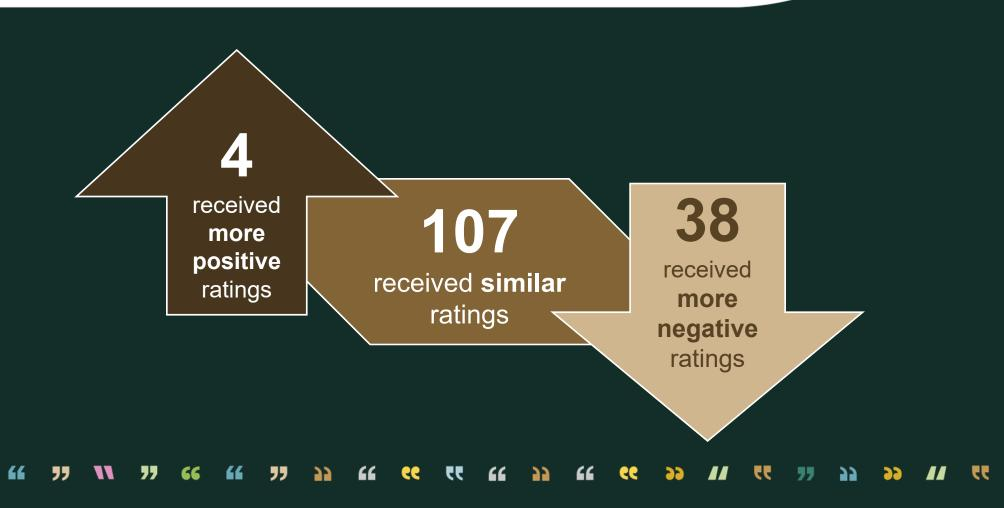
#### **Comparisons to National Benchmarks**





#### Comparisons from 2021 year to 2023







#### **Key Findings**








Dover residents feel safe and experience a high quality of life.





#### **Overall Community Quality**



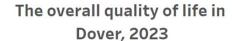


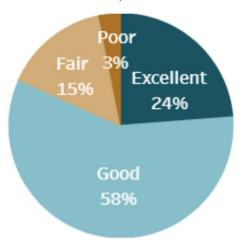
Over

#### 8 in 10

residents gave **excellent** or **good** ratings to:

- Dover as a place to live
- Dover as a place to raise children
- The overall quality of life in Dover



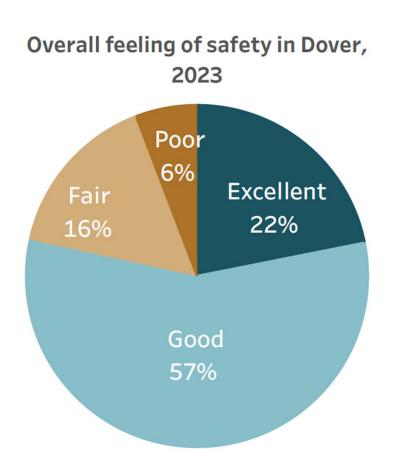



#### 8 in 10 residents also:

- Plan to remain in Dover for the next 5 years
- Would recommend living in Dover to someone who asks

#### **Safety in Dover**

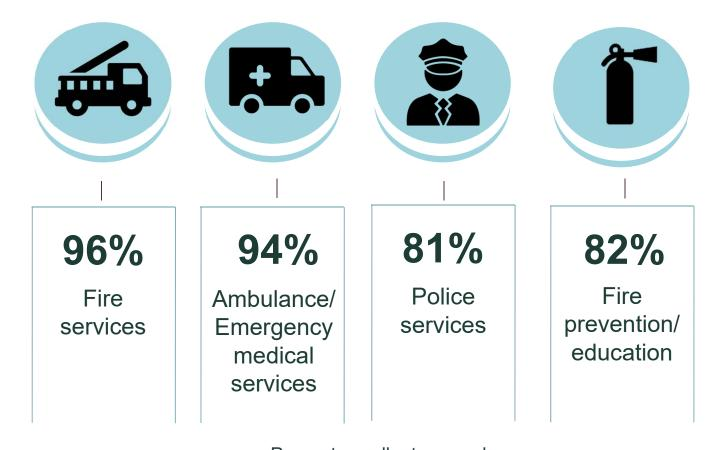






#### **Safety Services in Dover**






Percent excellent or good All similar to national and peer benchmarks



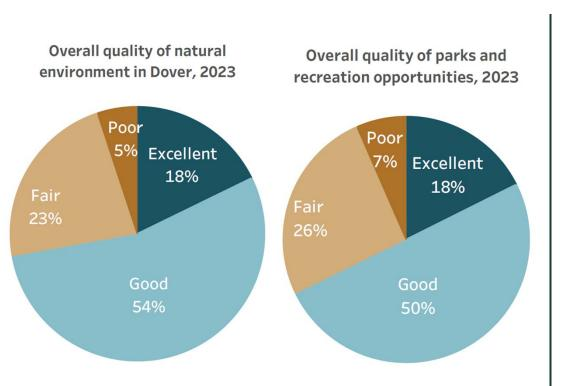
Residents
appreciate Dover's
natural environment
and recreational
opportunities.

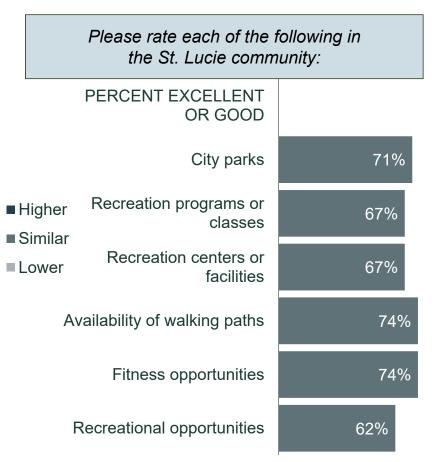




#### **The Natural Environment in Dover**









Many aspects of the local economy continue to receive positive review, but residents show concern about general affordability and their own economic outlook.

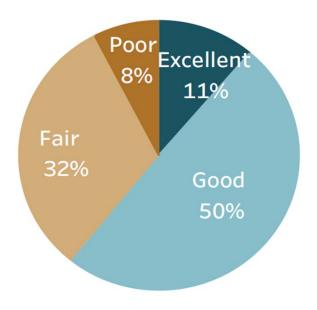


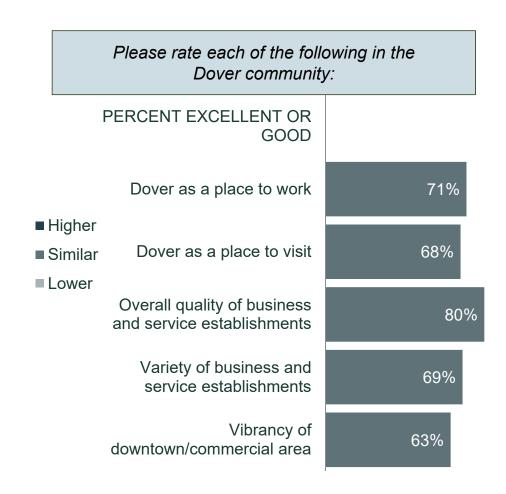


#### The Economy in Dover



#### Overall economic health of Dover, 2023

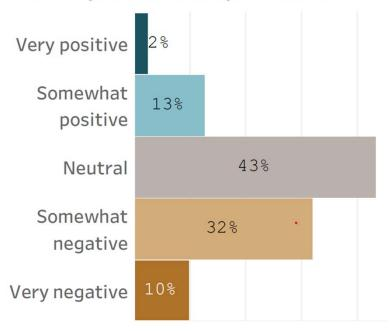


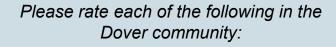


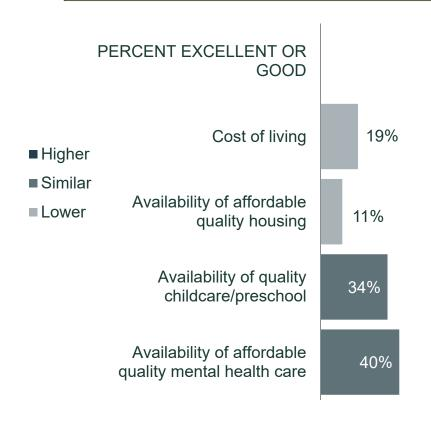
#### The Economy in Dover



What impact, if any, do you think the economy will have on your family income in the next 6 months? Do you think the impact will be:









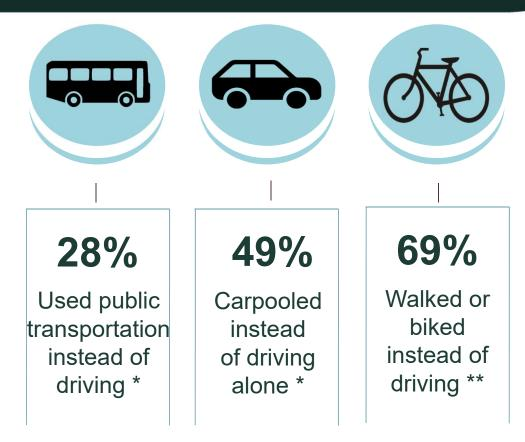
Residents' usage rates for alternative transportation are on the rise, but declining ratings in quality may indicate an opportunity for growth.





#### **Alternative Transportation Use in Dover**





Percent excellent or good

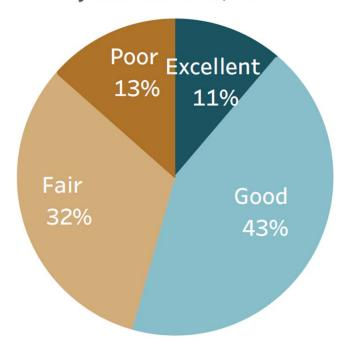
\* Statistically significant increase from 2021

\*\* Higher than national benchmarks

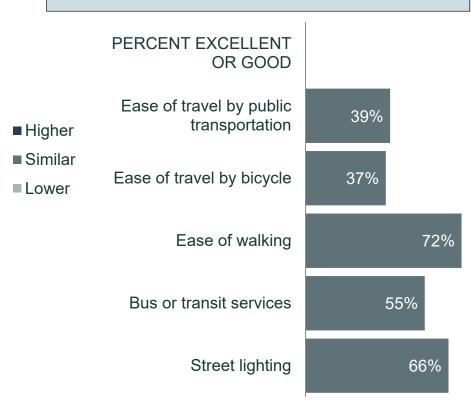
#### **Mobility Ratings in Dover**








#### Please rate the quality of each of the following services in Dover:





# Summary of Conclusions

- 1. Dover residents feel safe and experience a high quality of life.
- 2. Residents appreciate Dover's natural environment and recreational opportunities.
- 3. Many aspects of the local economy continue to receive positive reviews, but residents show additional concerns about general affordability and their own economic outlook.
- 4. Residents' usage rates for alternative transportation are on the rise, but declining ratings in quality may indicate an opportunity for growth.



#### **Debriefing The Survey Results**

What findings did you expect?

What findings were surprising?

Are there areas where you need to dig deeper?

In what areas should you focus?

#### **Continue Resident Engagement on Polco**



Don't let the community input and dialogue conclude with the survey.

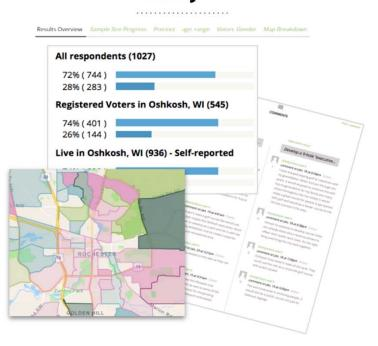
# Memory Contacts, Pt I What would you prefer the City of Oshkosh do with the remaining 70 acres of Lakeshore Municipal Golf Course property following the sale of a portion of the golf course to Oshkosh Corporation? We will be for some of the golf course to Oshkosh Corporation? Develop a community park with a variety of park and recreation uses Develop a 9-hole "executive style" golf course, which is a shortened, lower par course What will be a shortened, lower par course Learn more about this Learn more about this

**Post** 

#### **Share**



#### **Analyze**



- Library of professional civic content
- Easily post custom surveys & polls
- Representative samples of households
- Accumulating residents on digital panels
- · Maps, trendlines and dashboards
- Advanced benchmarking analyses

#### **Polco Performance Dashboards**





More participation



Good government



More informed participation



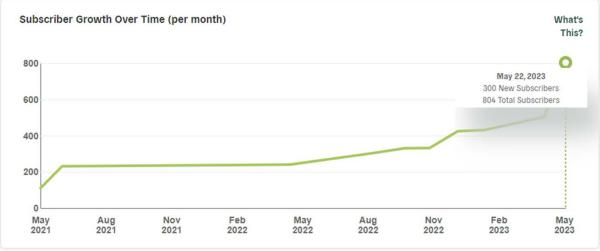
Data driven performance management

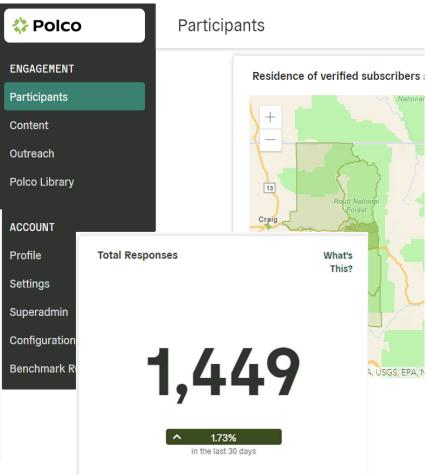


Better balanced participation



Save staff time and effort





#### **Questions?**

```
    79
    77
    66
    66
    66
    66
    66
    66
    66
    66
    66
    66
    66
    66
    66
    66
    66
    66
    66
    66
    66
    66
    66
    66
    66
    66
    66
    66
    66
    66
    66
    66
    66
    66
    66
    66
    66
    66
    66
    66
    66
    66
    66
    66
    66
    66
    66
    66
    66
    66
    66
    66
    66
    66
    66
    66
    66
    66
    66
    66
    66
    66
    66
    66
    66
    66
    66
    66
    66
    66
    66
    66
    66
    66
    66
    66
    66
    66
    66
    66
    66
    66
    66
    66
    66
    66
    66
    66
    66
    66
    66
    66
    66
    66
    66
    66
    66
    66
    66
    66
    66
    66
    66
    66
    66
    66
    66
    66
    66
    66
    66
    66
    66
    66
    66
    66
    66
    66
    66
    66
    66
    66
    66
    66
    66
    66
    66
    <
```

### Thank you!

Jason Neumeyer
Survey Specialist
Polco/National Research Center
Jason.Neumeyer@polco.us

