AGES 6+



Hey Grown-ups! This playbook is a great tool to help you introduce the toy and teach your child how to use it. Follow along together to help guide your child for a rewarding play experience.

Keep in mind: Since you know your child best, it is up to you to pick which products and resources are most appropriate for his or her level of ability. Make sure you supervise the play as needed, and don't modify the products.

Looking for more guidance for your child's play level? Please visit theautismproject.org for more information.



in collaboration with
THE AUTISM PROJECT

Questions? Call: 1-800-255-5516 Product and colors may vary. © 2014 Hasbro. All Rights Reserved. TM & ® denote U.S. Trademarks. A5640






1 2 3 4 5 6 8 9 10 11 14 15 16 17 13 20 21 19 ToyboxTools.com © 2014 Hasbro. All rights reserved.

ToyboxTools.com © 2014 Hasbro. All rights reserved.


The CONNECT 4 game comes with:





A grid to put the discs in

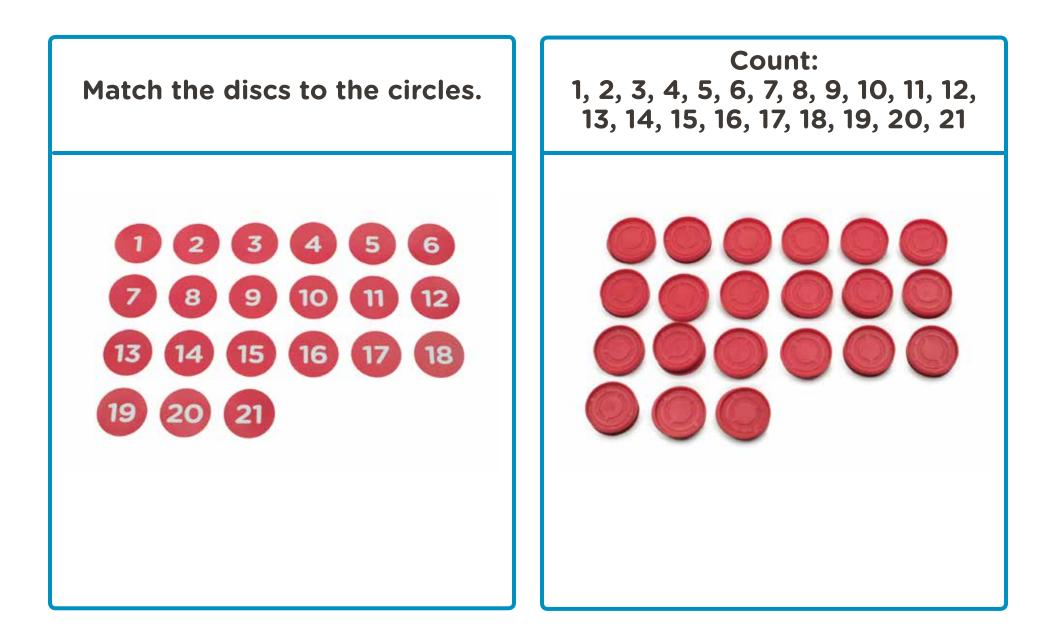
The grid has a sliding bar on the bottom.



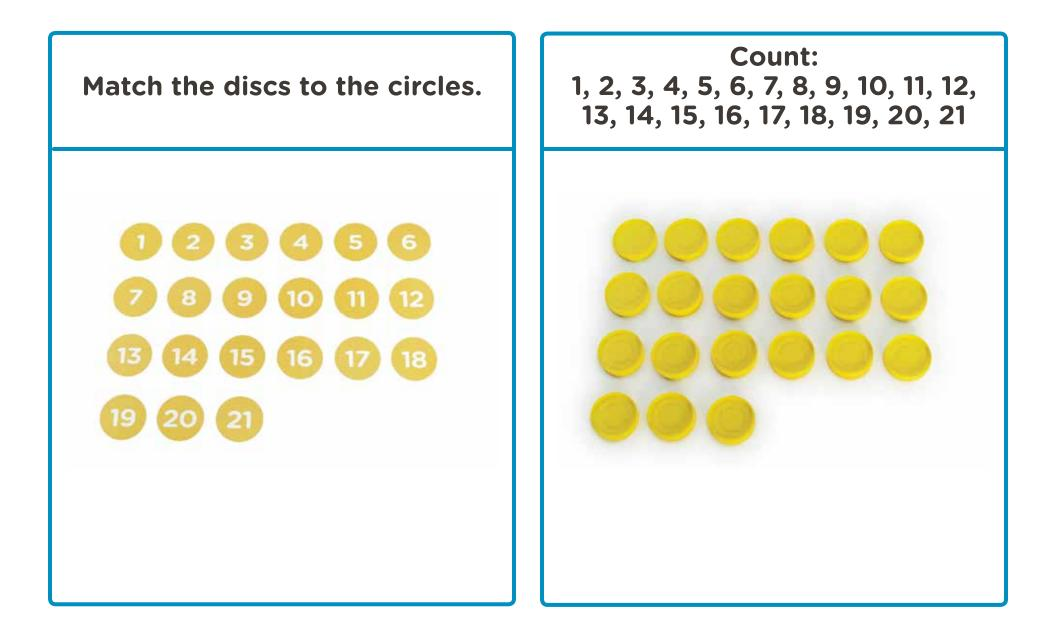
Red discs



Yellow discs




Here is a yellow disc board to count the yellow discs.




You can put the discs in the grid.



Place the disc on top of an open slot.



Drop the disc and watch it fall to the bottom.



Drop another disc and watch it fall to the bottom.




You can fill the grid with discs.



The grid is full—no more open circles.

It's time to let the discs fall out.



Put your finger on the slider and push to the left.




You can watch the discs fall out from the bottom.



Yay! All of the discs fell out!

You can check to make sure you have all of the discs. You can use the disc boards.



Now you have all of the discs. Do you want to play again?